## How energy efficiency is improved

Room climate control with precise, wireless-transmitted and energy-autonomous temperature measurement for energy optimisation in the room

1.1

## Features

- Part of the SAUTER modulo system family
- · Room sensor with integrated digital temperature sensor
- · Compatible with ecosCom581 and EnOcean interfaces from third-party manufacturers
- · Battery-free with integrated solar panel
- · Expandable with ecoUnit106 as additional solar panel supply
- Device insert with transparent front, fits into frame with 55 x 55 mm aperture
- · Frame can be ordered as an accessory
- · Frames and foils in many colours and designs possible

## **Technical data**

Parameters       Technology       EnOcean, STM 300         Frequency       868 MHz band (868.3 MHz)         Range       Up to 30 m, depending on building structure (planning recommendation: 10 m)         Sensor (temperature)       Measuring range       040 °C         Resolution <sup>2</sup> )       0.2 K (hysteresis)         Time constant       Approx. 7 min.         Measuring accuracy, temperature       Typ. 0.5 K in the 1535 °C range         Ambient conditions <sup>3</sup> )       Operating temperature      45 °C         Storage and transport temperature       -2570 °C         Ambient humidity       585% rh, no condensation	Power supply		
Illuminance       Min. 250 lux, min. 5 hours daily in 5 of 7 days         Dark period <sup>1)</sup> 60 h of full operation, additional 7 days at least in low pow- er mode         Parameters       Technology         EnOcean, STM 300         Frequency       868 MHz band (868.3 MHz)         Range       Up to 30 m, depending on building structure (planning recommendation: 10 m)         Sensor (temperature)       Measuring range         Measuring range       040 °C         Resolution <sup>2)</sup> 0.2 K (hysteresis)         Time constant       Approx. 7 min.         Measuring accuracy, temperature       Typ. 0.5 K in the 1535 °C range         Ambient conditions <sup>3)</sup> Operating temperature       -2570 °C         Ambient humidity       585% rh, no condensation         Interfaces and communication       Connection <sup>4)</sup> No wiring necessary, teach-in (pair- ing) with ecosCom581 or ecoMod584 wireless interface via SLC/RS-485         EnOcean Equipment Profile <sup>6)</sup> EEP: A5-10-01 (unidirectional)         Construction       Weight       0.05 kg         Dimensions W x H x D       59.5 × 59.5 × 27.8 mm         Housing       Pure white (similar to RAL 9010)		Power supply	ý <b>0</b> I
min. 5 hours daily in 5 of 7 days         Dark period <sup>1)</sup> 60 h of full operation, additional 7 days at least in low pow- er mode         Parameters       Technology       EnOcean, STM 300         Frequency       868 MHz band (868.3 MHz)         Range       Up to 30 m, depending on building structure (planning recommendation: 10 m)         Sensor (temperature)       Measuring range       040 °C         Resolution <sup>2)</sup> 0.2 K (hysteresis)         Time constant       Approx. 7 min.         Measuring accuracy, temperature       Typ. 0.5 K in the 1535 °C range         Ambient conditions <sup>3)</sup> Operating temperature       045 °C         Storage and transport temperature       -2570 °C       Ambient humidity         Interfaces and communication       Connection <sup>4)</sup> No wiring necessary, teach-in (pair- ing) with ecosCom581 or ecoMod584 wireless interface via SLC/RS-485         EnOcean Equipment Profile <sup>5)</sup> EEP: A5-10-01 (unidirectional)         Construction       Weight       0.05 kg         Dimensions W x H x D       59.5 × 59.5 × 27.8 mm         Housing       Pure white (similar to RAL 9010)			(external battery operation optional)
Dark period <sup>1)</sup> 60 h of full operation, additional 7 days at least in low power mode         Parameters       Technology       EnOcean, STM 300         Frequency       868 MHz band (868.3 MHz)         Range       Up to 30 m, depending on building structure (planning recommendation: 10 m)         Sensor (temperature)       Measuring range       040 °C         Resolution <sup>2)</sup> 0.2 K (hysteresis)         Time constant       Approx. 7 min.         Measuring accuracy, temperature       Typ. 0.5 K in the 1535 °C range         Ambient conditions <sup>3)</sup> Operating temperature       045 °C         Storage and transport temperature       -2570 °C         Ambient humidity       585% rh, no condensation         Interfaces and communication       Connection <sup>4)</sup> No wiring necessary, teach-in (pairing) with ecosCom581 or ecoMod588 wireless interface via SLC/RS-485         EnOcean Equipment Profile <sup>6)</sup> EEP: A5-10-01 (unidirectional)         Construction       Weight       0.05 kg         Dimensions W x H x D       59.5 × 59.5 × 27.8 mm         Housing       Pure white (similar to RAL 9010)		Illuminance	
Parameters       Technology       EnOcean, STM 300         Frequency       868 MHz band (868.3 MHz)         Range       Up to 30 m, depending on building structure (planning recommendation: 10 m)         Sensor (temperature)       Measuring range       040 °C         Resolution <sup>2</sup> )       0.2 K (hysteresis)         Time constant       Approx. 7 min.         Measuring accuracy, temperature       Typ. 0.5 K in the 1535 °C range         Ambient conditions <sup>3)</sup> Operating temperature      45 °C         Storage and transport temperature       -2570 °C         Ambient humidity       585% rh, no condensation         Interfaces and communication       Connection <sup>4</sup> )       No wiring necessary, teach-in (pair-ing) with ecosCom581 or ecoMod586 wireless interface via SLC/RS-485         EnOcean Equipment Profile <sup>6</sup> )       EEP: A5-10-01 (unidirectional)         Construction       Weight       0.05 kg         Dimensions W x H x D       59.5 × 59.5 × 27.8 mm         Housing       Pure white (similar to RAL 9010)			, , ,
Technology       EnOcean, STM 300         Frequency       868 MHz band (868.3 MHz)         Range       Up to 30 m, depending on building structure (planning recommendation: 10 m)         Sensor (temperature)       Measuring range       040 °C         Resolution <sup>2</sup> )       0.2 K (hysteresis)         Time constant       Approx. 7 min.         Measuring accuracy, temperature       745 °C         Ambient conditions <sup>3</sup> )       Operating temperature      45 °C         Storage and transport temperature      2570 °C         Ambient humidity       585% rh, no condensation         Interfaces and communication       Connection <sup>4</sup> )       No wiring necessary, teach-in (pair-ing) with ecosCom581 or ecoMod586 wireless interface via SLC/RS-485         EnOcean Equipment Profile <sup>5</sup> )       EEP: A5-10-01 (unidirectional)         Construction       Weight       0.05 kg         Dimensions W x H x D       59.5 x 59.5 x 27.8 mm         Housing       Pure white (similar to RAL 9010)		Dark period <sup>1)</sup>	additional 7 days at least in low pow-
Technology       EnOcean, STM 300         Frequency       868 MHz band (868.3 MHz)         Range       Up to 30 m, depending on building structure (planning recommendation: 10 m)         Sensor (temperature)       Measuring range       040 °C         Resolution <sup>2</sup> )       0.2 K (hysteresis)         Time constant       Approx. 7 min.         Measuring accuracy, temperature       Typ. 0.5 K in the 1535 °C range         Ambient conditions <sup>3</sup> )       Operating temperature       045 °C         Storage and transport temperature       -2570 °C         Ambient humidity       585% rh, no condensation         Interfaces and communication       Connection <sup>4</sup> )       No wiring necessary, teach-in (pair-ing) with ecosCom581 or ecoMod586 wireless interface via SLC/RS-485         EnOcean Equipment Profile <sup>5</sup> )       EP: A5-10-01 (unidirectional)         Construction       Weight       0.05 kg         Dimensions W x H x D       59.5 x 59.5 x 27.8 mm         Housing       Pure white (similar to RAL 9010)	Parameters		
Frequency       868 MHz band (868.3 MHz)         Range       Up to 30 m, depending on building structure (planning recommendation: 10 m)         Sensor (temperature)       Measuring range       040 °C         Resolution <sup>2</sup> )       0.2 K (hysteresis)         Time constant       Approx. 7 min.         Measuring accuracy, temperature       Typ. 0.5 K in the 1535 °C range         Ambient conditions <sup>3</sup> )       Operating temperature       045 °C         Storage and transport temperature       -2570 °C         Ambient humidity       585% rh, no condensation         Interfaces and communication       Connection <sup>4</sup> )         No wiring necessary, teach-in (pair-ing) with ecosCom581 or ecoMod580 wireless interface via SLC/RS-485         EnOcean Equipment Profile <sup>5</sup> )       EEP: A5-10-01 (unidirectional)         Construction       Weight       0.05 kg         Dimensions W x H x D       59.5 × 59.5 × 27.8 mm         Housing       Pure white (similar to RAL 9010)	Falameters	Technology	EnOcean STM 300
Range       Up to 30 m, depending on building structure (planning recommendation: 10 m)         Sensor (temperature)       Measuring range       040 °C         Resolution <sup>2)</sup> 0.2 K (hysteresis)         Time constant       Approx. 7 min.         Measuring accuracy, temperature       Typ. 0.5 K in the 1535 °C range         Ambient conditions <sup>3)</sup> Operating temperature       045 °C         Storage and transport temperature       -2570 °C         Ambient humidity       585% rh, no condensation         Interfaces and communication       Connection <sup>4)</sup> No wiring necessary, teach-in (pairing) with ecosCom581 or ecoMod586 wireless interface via SLC/RS-485         EnOcean Equipment Profile <sup>5</sup> )       EEP: A5-10-01 (unidirectional)         Construction       Weight       0.05 kg         Dimensions W x H x D       59.5 × 59.5 × 27.8 mm         Housing       Pure white (similar to RAL 9010)			
Sensor (temperature)       Measuring range       040 °C         Resolution <sup>2</sup> )       0.2 K (hysteresis)         Time constant       Approx. 7 min.         Measuring accuracy, temperature       Typ. 0.5 K in the 1535 °C range         Ambient conditions <sup>3</sup> )       Operating temperature       045 °C         Storage and transport temperature       -2570 °C         Ambient humidity       585% rh, no condensation         Interfaces and communication       Connection <sup>4</sup> )         No wiring necessary, teach-in (pair-ing) with ecosCom581 or ecoMod586 wireless interface via SLC/RS-485         EnOcean Equipment Profile <sup>5</sup> )       EEP: A5-10-01 (undirectional)         Construction       Weight       0.05 kg         Dimensions W x H x D       59.5 × 59.5 × 27.8 mm         Housing       Pure white (similar to RAL 9010)		· · ·	Up to 30 m, depending on building structure
Time constant       Approx. 7 min.         Measuring accuracy, temperature       Typ. 0.5 K in the 1535 °C range         Ambient conditions <sup>3)</sup> Operating temperature       045 °C         Storage and transport temperature       -2570 °C         Ambient humidity       585% rh, no condensation         Interfaces and communication       Connection <sup>4)</sup> No wiring necessary, teach-in (pair-ing) with ecosCom581 or ecoMod586 wireless interface via SLC/RS-485         EnOcean Equipment Profile <sup>5)</sup> EEP: A5-10-01 (unidirectional)         Construction       Weight       0.05 kg         Dimensions W x H x D       59.5 × 59.5 × 27.8 mm         Housing       Pure white (similar to RAL 9010)	Sensor (temperature)	Measuring range	
Measuring accuracy, temperature       Typ. 0.5 K in the 1535 °C range         Ambient conditions <sup>3)</sup> Operating temperature       045 °C         Storage and transport temperature       -2570 °C         Ambient humidity       585% rh, no condensation         Interfaces and communication       Connection <sup>4)</sup> No wiring necessary, teach-in (pair-ing) with ecosCom581 or ecoMod586 wireless interface via SLC/RS-485         EnOcean Equipment Profile <sup>5</sup> )       EEP: A5-10-01 (unidirectional)         Construction       Weight       0.05 kg         Dimensions W x H x D       59.5 × 59.5 × 27.8 mm         Housing       Pure white (similar to RAL 9010)		Resolution <sup>2)</sup>	0.2 K (hysteresis)
Ambient conditions <sup>3)</sup> Operating temperature       045 °C         Storage and transport temperature       -2570 °C         Ambient humidity       585% rh, no condensation         Interfaces and communication       Connection <sup>4)</sup> No wiring necessary, teach-in (pair-ing) with ecosCom581 or ecoMod586 wireless interface via SLC/RS-485         EnOcean Equipment Profile <sup>5)</sup> EEP: A5-10-01 (unidirectional)         Construction       Weight       0.05 kg         Dimensions W x H x D       59.5 × 59.5 × 27.8 mm         Housing       Pure white (similar to RAL 9010)		Time constant	Approx. 7 min.
Operating temperature       045 °C         Storage and transport temperature       -2570 °C         Ambient humidity       585% rh, no condensation         Interfaces and communication       Connection <sup>4</sup> )         No wiring necessary, teach-in (pair-ing) with ecosCom581 or ecoMod580 wireless interface via SLC/RS-485         EnOcean Equipment Profile <sup>5</sup> )       EEP: A5-10-01 (unidirectional)         Construction       Weight       0.05 kg         Dimensions W x H x D       59.5 × 59.5 × 27.8 mm         Housing       Pure white (similar to RAL 9010)		Measuring accuracy, temperature	Typ. 0.5 K in the 1535 °C range
Storage and transport temperature       -2570 °C         Ambient humidity       585% rh, no condensation         Interfaces and communication       No wiring necessary, teach-in (pair-ing) with ecosCom581 or ecoMod586 wireless interface via SLC/RS-485         EnOcean Equipment Profile <sup>5</sup> )       EEP: A5-10-01 (unidirectional)         Construction       Weight       0.05 kg         Dimensions W x H x D       59.5 × 59.5 × 27.8 mm         Housing       Pure white (similar to RAL 9010)	Ambient conditions <sup>3)</sup>		
Ambient humidity       585% rh, no condensation         Interfaces and communication       Source (Connection <sup>4)</sup> Connection <sup>4)</sup> No wiring necessary, teach-in (pair-ing) with ecosCom581 or ecoMod580 wireless interface via SLC/RS-485         EnOcean Equipment Profile <sup>5)</sup> EEP: A5-10-01 (unidirectional)         Construction       Weight       0.05 kg         Dimensions W x H x D       59.5 × 59.5 × 27.8 mm         Housing       Pure white (similar to RAL 9010)		Operating temperature	045 °C
Interfaces and communication Connection <sup>4)</sup> No wiring necessary, teach-in (pair- ing) with ecosCom581 or ecoMod586 wireless interface via SLC/RS-485 EnOcean Equipment Profile <sup>5)</sup> EEP: A5-10-01 (unidirectional) Construction           Weight         0.05 kg           Dimensions W x H x D         59.5 × 59.5 × 27.8 mm           Housing         Pure white (similar to RAL 9010)		Storage and transport temperature	−25…70 °C
Connection <sup>4)</sup> No wiring necessary, teach-in (pair-ing) with ecosCom581 or ecoMod580 wireless interface via SLC/RS-485         EnOcean Equipment Profile <sup>5)</sup> EEP: A5-10-01 (unidirectional)         Construction       Weight       0.05 kg         Dimensions W x H x D       59.5 × 59.5 × 27.8 mm         Housing       Pure white (similar to RAL 9010)		Ambient humidity	585% rh, no condensation
ing) with ecosCom581 or ecoMod58( wireless interface via SLC/RS-485         EnOcean Equipment Profile <sup>5)</sup> EEP: A5-10-01 (unidirectional)         Construction       Weight       0.05 kg         Dimensions W x H x D       59.5 × 59.5 × 27.8 mm         Housing       Pure white (similar to RAL 9010)	Interfaces and communication		
Construction           Weight         0.05 kg           Dimensions W x H x D         59.5 × 59.5 × 27.8 mm           Housing         Pure white (similar to RAL 9010)		Connection <sup>4)</sup>	ing) with ecosCom581 or ecoMod580
Weight0.05 kgDimensions W x H x D59.5 × 59.5 × 27.8 mmHousingPure white (similar to RAL 9010)		EnOcean Equipment Profile5)	EEP: A5-10-01 (unidirectional)
Weight0.05 kgDimensions W x H x D59.5 × 59.5 × 27.8 mmHousingPure white (similar to RAL 9010)	Construction		
Dimensions W x H x D59.5 × 59.5 × 27.8 mmHousingPure white (similar to RAL 9010)		Weight	0.05 kg
Housing Pure white (similar to RAL 9010)			U
		<b>v</b>	

<sup>1)</sup> Bridging time without lighting when the internal energy storage/battery is fully charged

- <sup>2)</sup> Measurement value hysteresis for spontaneous transmission (EnOcean telegram)
- <sup>3)</sup> The device may be active during transport. The device is equipped with a permanently installed lithium cell (energy storage/battery)
- <sup>4)</sup> See quick reference for ecosCom581/ecoMod580

<sup>5)</sup> EEP V2.6.8 or higher The ecoUnit110 room sensor currently only supports the temperature value of EEP A5-10-01 and no other EEP as a temperature sensor, such as A5-02-05 (temp. sensor 0...40 °C)



EY-RU110F201





	Fitting	Recessed/surface-mounted (see accessories)
Standards and directives		
	Type of protection	IP30 (EN 60529)
	Protection class	III (EN 60730-1)
	Environment class	3K3 (IEC 60721)
CE conformity according to	EMC Directive 2014/30/EU	EN 61000-6-1, EN 61000-6-3
	Low-Voltage Directive 2014/35/EU	EN 60730-1
	RED Directive 2014/53/EU	ETSI EN 300 220-2 (V3.1.1)
	RoHS Directive 2011/65/EU	EN 50581

#### Overview of types

Type Description

EY-RU110F201 Room sensor, EnOcean, temperature sensor, solar panel

- ✓ The device is supplied with a silver-coloured labelling insert. Spare inserts: 0940001510 (10 pcs.)
- Order frame and mounting plate separately (see accessories)

Accessories Type Description EY-SU106F100 Push-button unit with solar panel, 6 push-buttons, without frame 0940240\*\*\* For frames, mounting plates and adapters for third-party frames, see product data sheet 94.055 0949241301 Transparent cover for EY-RU and EY-SU, 10 pcs. 0949360004 Push-in terminal RU/SU (for wire), 2 × 10 pcs. 2-pin (01/02, 03/04) 0940360012 Screw terminal RU/SU (optional for braid), 2 × 10 pcs. 2-pin (01/02, 03/04) 0949570001 Battery pack, 10 pcs. 0940001510 Labelling insert, foil, silver, without button symbols, 10 pcs.

EY-SU106F100: Can be used as an extended solar panel for the EY-RU110F201 room sensor, but not as a push-button unit.

0949570001: Suitable as energy supply in permanently darkened rooms.

### **Description of operation**

The ecoUnit110 room sensor measures the room temperature and transmits it via an EnOcean wireless interface to a room automation station with an EnOcean interface.

The device is wireless and communicates via the EnOcean wireless protocol. Power is supplied by the integrated solar cell. Thus, no battery is required.

The device can be operated with wireless interfaces from third-party manufacturers. The wireless interfaces must comply with the EnOcean standard and support the EnOcean Equipment Profile used (EEP: A5-10-01). Together with the ecosCom581 wireless interface, the device can be used with ecos 5 and ecos311 room controllers and modulo 6 automation stations.

### Intended use

This product is only suitable for the purpose intended by the manufacturer, as described in the "Description of operation" section.

All related product regulations must also be adhered to. Changing or converting the product is not admissible.

#### **Engineering and fitting notes**

The ecoUnit110 room sensor is suitable for various fitting methods. Product data sheet 94.055 shows the fitting options and available frames, as well as other accessories.

The use of third-party frames usually needs to be checked in advance. Frames made of metal or with metal coating can significantly reduce the wireless range.

The room sensor can be supplied with additional solar energy by means of an extension with the ecoUnit106 push-button unit. ecoUnit106 cannot perform any other functions, e.g. switching functions. The room sensor can be supplied with power by an external button cell battery as an alternative or in addition to the ecoUnit106.

The ecoUnit106 push-button unit is connected to the room sensor with a 4-core connection. The total cable length between the two devices must not exceed 1 metre.

When selecting a suitable place of installation with regard to wireless characteristics and solar energy supply, the application notes for the ecosCom581 wireless interface with ecoUnit 1 must be followed.

More information about EnOcean wireless technology and the positioning of the wireless interface and the room operating units is available in the "Engineering using EnOcean wireless technology" manual.

#### Additional technical documents

Document/name		
Fitting instructions	P100018767	
Quick reference (BA)	P100013784	
Declaration on materials and the environment	MD 94.012	
Product data sheet "Frame for device insert"	PDS 94.055	
Product data sheet "Wireless Interface, EnOcean, eco- sCom581"	PDS 94.016	
Manual "Engineering with EnOcean wireless technology" (SAUTER EnOcean application notes)	7010084001, see SAUTER extranet	
ROOM_UNIT function module	Online help for CASE Suite/Engine	

#### Connection to controllers and automation stations

The room sensor sends information to the ecosCom581 wireless interface and cannot receive any data itself. The wireless interface is connected to the SLC interface of the automation station or controller by means of a 4-core cable. The unit must be disconnected from the electrical supply when the wireless interface is being connected to the station. Up to four ecoUnit110 for ecos 5 and modulo 6 or one ecoUnit110 for ecos311 can be assigned to a wireless interface.

Further information on the wireless interface can be found in the product data sheet 94.016.

#### Addressing

The room sensor transmits its data based on the EnOcean standard. Each room sensor has a unique address (EnOcean ID) due to the EnOcean wireless sensor module (STM 300) that is used. This address is permanently stored in the wireless interface during the teach-in and assigned to a channel. No address setting is required on the room sensor.

### Energy supply and selecting the place of installation

The energy is supplied by the integrated solar panel; the solar energy is stored in a small industrial lithium cell.

The following dependencies with regard to incoming light must be considered when selecting the place of installation:

Minimum illuminance	Lighting duration at place of installation			
EY-RU110F201:				
125 lux	Min. 10 h a day			
250 lux	Min. 5 h a day			
EY-RU110F201 with EY-SU106	F100:			
125 lux	Min. 5 h a day			

The lighting times are for a weekly cycle of five days' bright period followed by a dark period of two days. The minimum illuminance applies to artificial light (fluorescent tube with colour code 840). More favourable values may occur in daylight. The minimum illuminance, with the appropriate lighting duration, is sufficient for a measuring cycle of 180 seconds (as delivered ex works). Shorter measuring cycles require more energy and, therefore, a higher illuminance or lighting duration.

The integrated energy storage is completely filled after a lighting cycle with minimum lighting parameters. It is recommended to charge the unit in daylight with at least 1000 lux for several days before using it. For comparison: The workplaces ordinance prescribes a minimum illuminance of 500 lux for office workstations.

The device should ideally be installed so that the solar panel faces the window. However, direct solar radiation should be avoided. Direct solar radiation would result in incorrect values when measuring the temperature. Additionally, direct solar radiation over a lengthy period can permanently reduce the effectiveness of the built-in solar panel.

Walls and niches that are not sufficiently illuminated during the day should be avoided. The place of installation should also be selected based on the future use of the room, ensuring that shadowing caused by users is avoided, e.g. via items of furniture or office materials.

#### Bridging time without lighting and the Low Power mode

Thanks to the integrated energy storage, the full operation of the room sensor is ensured even during extended periods of darkness, e.g. in unused rooms over the weekend. The room sensor independently monitors the state of charge of the energy storage and switches to Low Power mode when the charge is low. The temperature measurement every 10 minutes remains available. The specified bridging times are determined conservatively for the room sensor and may be higher. The specified bridging time relates to a completely charged energy store.

### Rooms with insufficient daylight

A button cell battery (CR2032) can be used to supply power to the device in rooms with insufficient daylight, see accessory 0949570001. The plug of the battery pack is connected to terminals 01, 02, 03 (NC, -, +) and stored on the rear of the unit.

The operating time of the room sensor with the battery is approx. 5 years.

### Summary of functions and communication (unidirectional)

The room sensor is a unidirectional room operating unit that is used exclusively for temperature measurement. Only the temperature value of the EEP is transmitted from the room sensor to the wireless interface. The actual temperature value is transmitted periodically (4BS wireless telegram) based on the set transmission parameters of the room sensor. The data is synchronised between the wireless interface and the room sensor.

The room sensor can also be operated with receivers from third-party manufacturers if EEP A5-10-01 (unidirectional Room Operating Panel) is supported.



#### Note

The ecoUnit110 room sensor does not have a display and therefore cannot be reconfigured manually. As a result, only the following default values (factory settings) apply:

- Measuring cycle: 180 sec.
- Mandatory cycle: every 5 measuring cycles
- Measured value hysteresis for spontaneous transmission: 0.2 K

If the hysteresis threshold is exceeded, the measured value is transmitted immediately, regardless of the mandatory cycle.

#### EnOcean transmission standard

The ecoUnit110 room sensor transmits its data according to the EEP specification (V 2.6.8 or higher): EEP A5-10-01 via 4BS wireless telegram (only DB\_1 is user data)

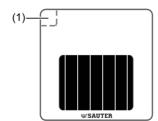
#### Description of the wireless telegram

EnOcean profile: Temperature sensor; setpoint, fan speed and presence mode

Data byte	Contents	Value range	Function
DB_3	Fan, speed AUTO, speed 03	255	Unused
DB_2	Setpoint adjusters	255	Unused
DB_1	Temperature	040 °C, linear n = 2550	Temperature sensor
DB_0.BIT_3	Teach-in button	0 = Teach-in telegram 1 = Data telegram	Teach-in/data mode
DB_0.BIT_0	Presence button	1	Unused

### Teach-in

Teaching in or addressing takes place in the operating mode of the ecoUnit110. When button (1) is pressed for at least 5 seconds, the ecoUnit110 sends a teach-in telegram. The immediate transmission of the temperature is also forced.



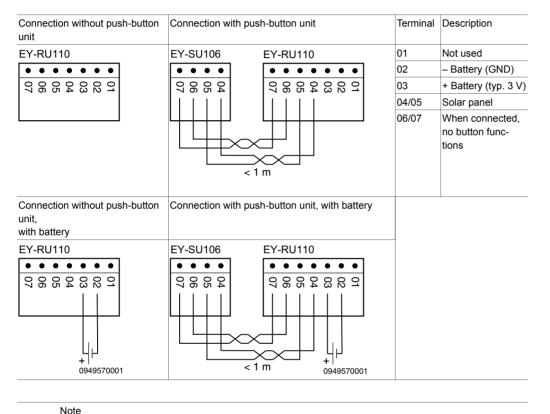
(1) Teach-in button

The receiver, ecosCom581, is always put in learning mode first (the teach-in procedure is a characteristic of the receiver used). The room sensor is then manually prompted to send a learning telegram. If the receiver is not in learning mode, a room sensor cannot be assigned. Any learning telegram that may have been sent has no effect.

## Disposal

When disposing of the product, observe the currently applicable local laws. More information on materials can be found in the Declaration on materials and the environment for this product.

## **Connection diagram**



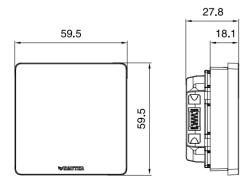
6)

\_\_\_\_

Use only battery from accessory 0949570001.

# **Dimension drawing**

All dimensions in millimetres.



Fr. Sauter AG Im Surinam 55 CH-4058 Basel Tel. +41 61 - 695 55 55 www.sauter-controls.com